Air Conditioning

Product Information

PUHY-EP700YSLM-A1 Heat Pump Outdoor Unit Making a World of Difference

CITYMULTI



The City Multi High COP Y Series makes use of a two pipe refrigerant circuit throughout, with branch pipes feeding indoor units, allowing manual changeover from cooling to heating to ensure that a constant indoor climate is maintained.

Key Features

- Designed from day 1 for seasonal efficiency
- Flat tube aluminium micro-channel heat exchanger protected with a sacrificial zinc coating a world's first in VRF providing higher heat transfer, improved efficiency and reduced weight, size and refrigerant volume
- New energy-saving inverter driven compressor with very low start currents
- Reduced standby power by up to 50% using induction heated compressor
- By changing the system evaporating temperature, there are various options for indoor units to offer increased air off temperatures, higher SHF and improved comfort, with the benefit of energy saving
- A choice of standard reverse defrost or a continued supply of heating during the defrost cycle



Air Conditioning | Heating Ventilation | Controls



Product Information

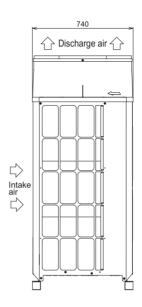
PUHY-EP700YSLM-A1 Heat Pump Outdoor Unit

Making a World of Difference

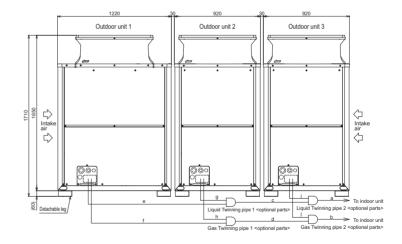
Air Conditioning

PUHY - OUT	DOOR LINIT	PUHY-EP700YSLM-A1
PUH1 - 001	DOOK UNIT	PUNT-EP70013LIVI-AT
CAPACITY (kW)	Heating (nominal)	88.0
	Cooling (nominal)	80.0
	High Performance Heating (UK)	88.0
	COP Priority Heating (UK)	76.6
	Cooling (UK)	69.5
POWER INPUT (kW)	Heating (nominal)	21.67
	Cooling (nominal)	20.15
	High Performance Heating (UK)	27.12
	COP Priority Heating (UK)	20.12
	Cooling (UK)	9.17
COP / EER (nominal)		4.06 / 3.97
SCOP / SEER (system)		5.61 / 8.29
MAX No. OF CONNECTABLE INDOOR UNITS		50
MAX CONNECTABLE CAPACITY		50~130% OU Capacity
AIRFLOW (m ³ /min)	High	200 / 175 / 175
PIPE SIZE mm (in)	Gas	34.93 (1-3/8")
	Liquid	19.05 (3/4")
SOUND PRESSURE LEVEL (dBA)		63.5
SOUND POWER LEVEL (dBA)		85.5
WEIGHT (kg)		243 + 200+ 200
DIMENSIONS (mm)	Width	1220 + 920 + 920
	Depth	740
(1650mm without leg		1710
ELECTRICAL SUPPLY*		380-415v, 50Hz
PHASE*		Three
STARTING CURRENT (A)*		8/8/8
NOMINAL SYSTEM RUNNING CURRENT (A)*		33.4 / 31.1 [21.6+16.1+16.1]
Heating / Cooling [MAX]		
GUARANTEED OPERATING RANGE (°C)		-20~15.5 / -5~52
Heating / Cooling		
FUSE RATING (MCB sizes BS EN 60947-2) - (A)*		1 x 25 / 1 x 20 / 1 x 20
MAINS CABLE No. Cores*		4

Note: * A separate power supply is required for each module. Where more than one figure is quoted there are multiple modules









Telephone: 01707 282880

email: air.conditioning@meuk.mee.com web: www.airconditioning.mitsubishielectric.co.uk

UNITED KINGDOM Mitsubishi Electric Europe Living Environmental Systems Division

Travellers Lane, Hatfield, Hertfordshire, AL10 8XB, England General Enquiries Telephone: 01707 282880 Fax: 01707 278881

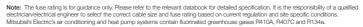
IRELAND Mitsubishi Electric Europe Westgate Business Park, Ballymount, Dublin 24, Ireland Telephone: Dublin (01) 419 8800 Fax: Dublin (01) 419 8890 International code: (003531)













Mitsubishi Electric UK's commitment to the environment







